Aurora Global Income Trust

ARSN 127 692 406

Interim Financial Report
For the half-year ended 31 December 2018

Contents

	Page
Directors' report	2
Auditor's independence declaration	6
Condensed statement of profit or loss and other comprehensive income	7
Condensed statement of financial position	8
Condensed statement of changes in equity	9
Condensed statement of cash flows	10
Notes to the financial statements	11
Directors' declaration	23
Independent auditor's report	24

The directors of Aurora Funds Management Limited (AFML) (ABN 69 092 626 885), in its capacity as the responsible entity of Aurora Global Income Trust ("the Trust"), present their interim report together with the condensed financial statements of the Trust for the half-year ended 31 December 2018, and the auditor's report thereon.

Principal activities

The Trust invests in equities and derivatives, in accordance with the provision of the Trust Constitution and the most recent Product Disclosure Statement ("PDS").

The Trust did not have any employees during the half-year.

The Trust is currently listed on the Australian Securities Exchange (ASX: AIB).

Directors

The following persons held office as directors of Aurora Funds Management Limited during the half-year and up to the date of this report, unless otherwise stated:

John Patton Victor Siciliano Anthony Hartnell AM

Units on issue

Units on Issue in the trust at the end of the half-year are set out below:

	31 December	30 June
	2018	2018
Units on issue	7,313,388	7,290,578

Review and results of operations

During the half-year, the Trust continued to invest in accordance with the target asset allocations as set out in the governing documents of the Trust and in accordance with the provisions of the Trust Constitution and Trust updates announced on the ASX.

Financial results for the half-year

The performance of the Trust, as represented by the results of its operations, was as follows:

	Half-year ended		
	31 December	31 December	
	2018	2017	
	\$	\$	
Operating profit/(loss) before finance costs attributable to unitholders	(546,675)	(226,778)	
Distributions paid and payable	18,434	185,676	
Distribution (cents per unit) 30 September	0.13	1.24	
Distribution (cents per unit) 31 December	0.11	1.23	

Financial results for the half-year (continued)

The Trust distributed all its net income each year to unitholders. The Trust distributes 2% of the Net Asset Value ('NAV') per unit each quarter. Should the Trust not generate sufficient net income to cover the distribution in any financial year, then part or all of any distribution may be a return of capital.

Financial position

Net Tangible Assets (NTA) per unit as disclosed to the ASX are shown as follows:

	31 December 2018 \$	31 December 2017 \$
At reporting period	0.17	0.56
High during period	0.22	0.62
Low during period	0.17	0.56

Information on Underlying Performance

The performance of the Trust is subject to the performance of the Trust's underlying investment portfolio. There has been no change to the investment strategy of the Trust during the half-year, and the Trust continues to invest in accordance with target asset allocations as set out in the governing documents of the Trust and in accordance with the provisions of the Trust Constitution and any Trust updates on the ASX.

Strategy and Future Outlook

The Trust continues to be managed in accordance with the investment objectives and guidelines as set out in the governing documents of the Trust and in accordance with the provisions of the Trust's Constitution.

The results of the Trust's operations will be affected by a number of factors, including the performance of investment markets in which the Trust invests. Investment performance is not guaranteed and future returns may differ from past returns. As investment conditions change over time, past returns should not be used to predict future returns.

Further information on likely developments in the operations of the Trust and the expected results of those operations have not been included in this report because the Responsible Entity believes it would be likely to result in unreasonable prejudice to the Trust.

Significant changes in state of affairs

Molopo Energy Limited and RNY Property Trust

The Fund holds investments in Molopo Energy Limited (ASX: MPO) and RNY Property Trust (ASX: RNY). For the half-year ended 31 December 2018, the Fund has adopted significant judgements and estimates to fair value of these investments. The key sources of estimation uncertainty and fair value measurement in relation to MPO and RNY are outlined in Note 3.

Matters subsequent to the end of the half-year

RNY Property Trust (ASX: RNY)

On 31 December 2018, Aurora's total ownership is 80.96% of which the Trust owns 1.18% of the units in RNY.

Over the last twelve months Aurora has been actively working to extract value from its investment in RNY by negotiating with the US lender of the underlying five (5) US commercial properties held by RNY, working with the property manager to attract new tenants and working with various stakeholders to improve the properties.

Other than the changes mentioned above, no other matters or circumstances have arisen since 31 December 2018 that significantly affected, or may significantly affect:

- (i) the operations of the Trust in future financial years, or
- (ii) the results of those operations in future financial years, or
- (iii) the state of affairs of the Trust in future financial years.

Indemnity and insurance of Aurora Funds Management Limited

No insurance premiums have been paid for out of the assets of the Trust in relation to insurance cover provided to either the officers of Aurora Funds Management Limited or the auditors of the Trust. So long as the officers of Aurora Funds Management Limited act in accordance with the Trust Constitution and the Law, the officers remain indemnified out of the assets of the Trust against losses incurred while acting on behalf of the Trust.

Indemnity of auditors

The auditors of the Trust are in no way indemnified out of the assets of the Trust.

Cost recovery and interests held in the Trust by the Responsible Entity

Costs recovered by the Responsible Entity and its associates out of Trust property during the half-year are disclosed in Note 9 to the condensed financial statements.

No fees were paid out of Fund property to the Directors of the Responsible Entity during the half-year.

Interests in the Trust

The movement in units on issue in the Trust during the half-year is disclosed in Note 5 of the financial statements.

The values of the Trust's assets and liabilities are disclosed in the Condensed Statement of Financial Position and derived using the accounting polices set out in Note 2 of the interim report.

Environmental regulation

The operations of the Trust are not subject to any particular or significant environmental regulations under a Commonwealth, State or Territory law.

Proceedings on behalf of the Trust

No person has applied for leave of Court to bring proceedings on behalf of the Trust or intervene in any proceedings to which the Trust is a party for the purpose of taking responsibility on behalf of the Trust for all or any part of those proceedings. The trust was not a party to any such proceedings during the half-year.

Auditor's independence declaration

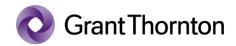
A copy of the auditor's independence declaration as required under section 307C of the *Corporations Act 2001* is set out on page 6 of this financial report.

This report is made in accordance with a resolution of Directors, pursuant to section 298(2)(a) of the *Corporations Act* 2001

On behalf of the directors

John Patton Managing Director 28 February 2019

Melbourne



Collins Square, Tower 5 727 Collins Street Melbourne VIC 3008

Correspondence to: GPO Box 4736 Melbourne VIC 3001

T +61 3 8320 2222 F +61 3 8320 2200 E info.vic@au.gt.com W www.grantthornton.com.au

Auditor's Independence Declaration

To the Directors of Aurora Funds Management Limited as the responsible entity of Aurora Global Income Trust

In accordance with the requirements of section 307C of the *Corporations Act 2001*, as lead auditor for the review of Aurora Global Income Trust for the half-year ended 31 December 2018. I declare that, to the best of my knowledge and belief, there have been:

- a No contraventions of the auditor independence requirements of the Corporations Act 2001 in relation to the review; and
- b No contraventions of any applicable code of professional conduct in relation to the review.

Grant Thornton Audit Pty Ltd Chartered Accountants

B A Mackenzie

Partner - Audit & Assurance

Melbourne, 28 February 2019

Condensed Statement of Profit or Loss and Other Comprehensive Income For the half-year ended 31 December 2018

		Half-yea	vear ended	
		31 December	31 December	
		2018	2017	
	Note	\$	\$	
Investment income				
Interest income		6	1.467	
Dividend and distribution income		22,995	45,407	
Other income		-	62,824	
Net gains/(losses) on financial instruments held at fair value			·	
through profit or loss		(414,698)	31,073	
Total net investment income/(loss)		(391,697)	140,771	
Expenses				
Interest expense		9	6,560	
Dividend expense		-	2,858	
Management fees	9	9,477	30,811	
Recoverable costs of Responsible Entity	9	62,559	33,886	
Other operating expenses	10	82,933	291,933	
Transaction costs		-	1,501	
Total operating expenses		154,978	367,549	
Operating profit/(loss) for the half-year		(546,675)	(226,778)	
Finance costs attributable to unitholders				
Distributions to unitholders	6	(18,435)	(185,676)	
Decrease in net assets attributable to unitholders	5	565,110	412,454	
Profit/(loss) for the half-year		-		
Other comprehensive income for the year		-		
Total comprehensive income for the half-year		-	-	
Earnings/(loss) per unit (basic/ diluted)		(\$0.07)	(\$0.03)	

The above Condensed Statement of Profit or Loss and Other Comprehensive Income should be read in conjunction with the accompanying notes.

Condensed Statement of Financial Position As at 31 December 2018

	As	at
	31 December	30 June
Note	2018 \$	2018 \$
7	849	1,062
	3,976	18,128
8	1,406,779	1,861,996
	1,411,604	1,881,186
6	8,045	16,768
	228,589	129,925
ders)	236,634	146,693
5	1,174,970	1,734,493
	(1,174,970)	(1,734,493)
		_
	7 8 6 ders)	31 December 2018 Note \$ 7 849 3,976 8 1,406,779 1,411,604 6 8,045 228,589 ders) 236,634

The above Condensed Statement of Financial Position should be read in conjunction with the accompanying notes.

Condensed Statement of Changes in Equity For the half-year ended 31 December 2018

		Half-year ended			
	31 December 31 I				
		2018	2017		
	Note	\$	\$		
Balance at the beginning of the financial year		_	-		
Profit/(loss) for the year		-	-		
Other comprehensive income		-	-		
Total comprehensive income		-	-		
Transactions with unitholders in their capacity as unitholders		_	-		
Total operating expenses		-	-		
Total equity at the end of the period		-	-		

Under Australian Accounting Standards, net assets attributable to unitholders are classified as liability rather than equity. As a result, there was no equity at the start or end of the financial year.

The above Condensed Statement of Changes in Equity should be read in conjunction with the accompanying notes.

Condensed Statement of Cash Flows For the half-year ended 31 December 2018

	Half-ye	ar ended
	31 December 2018	31 December 2017
Note	\$	\$
Cook flows from analysis a cativities		
Cash flows from operating activities Proceeds from sale of financial instruments held at fair value		
through profit or loss	40,520	1,639,383
Purchase of financial instruments held at fair value through		
profit or loss	-	(2,689,170)
Transaction costs on sale and purchase of financial instruments		(1,501)
Dividends and distributions received	22,994	45,407
Interest received	22,994	1,467
GST recovered/(paid)	8,945	(15,608)
Management fees paid	711	(24,188)
Responsible Entity fees paid	3,441	(26,920)
Legal and professional fees paid	-	(108,938)
Other expenses paid	(51,752)	(33,031)
Net cash inflow/(outflow) from operating activities	24,865	(1,213,099)
	,	(, - , , , , , , , , ,
Cash flows from financing activities		
Proceeds from applications by unitholders	-	1,567,051
Payments for redemptions by unitholders	5,586	(825,057)
Distributions paid	(27,157)	(174,362)
Other	(3,507)	-
Net cash (inflow)/outflow from financing activities	(25,078)	567,632
Net (decrease)/increase in cash and cash equivalents	(213)	(645,467)
Cash and cash equivalents at the beginning of the period	1,062	698,826
Cash and cash equivalents at the end of the period 7	849	53,359
Non-cash financing activities	5,586	30,562

The above Condensed Statement of Cash Flows should be read in conjunction with the accompanying notes.

Contents

- 1 General information
- 2 Significant accounting policies
- 3 Use of estimates and judgements
- 4 Fair value measurement
- 5 Net assets attributable to unitholders
- 6 Distribution to unitholders
- 7 Cash and cash equivalents
- 8 Financial assets held at fair value through profit or loss
- 9 Related party transactions
- 10 Other operating expenses
- 11 Contingent assets and liabilities
- 12 Events after the reporting period

Note 1. General information

The condensed interim financial statements cover Aurora Global Income Trust ("the Trust") as an individual entity. The Trust commenced operations on 18 December 2007 and was admitted to the Australian Securities Exchange ("ASX") on 24 December 2007, and is domiciled in Australia.

The Responsible Entity of the Trust is Aurora Funds Management Limited (the "Responsible Entity"). The Responsible Entity's registered office is Suite 613, Level 6, 370 St Kilda Road, Melbourne VIC 3004. The financial statements are presented in Australian currency.

It is recommended that these financial statements are considered together with the Product Disclosure Statement (which is currently being refreshed) and in accordance with the provisions of the governing documents of the Trust, and any public announcements made by the Trust during the half-year ended 31 December 2018 in accordance with the continuous disclosure obligations arising under the Corporations Act 2001 and ASX listing rules.

The principal activities of the Trust during the half-year were managing its investment strategy in accordance with the provisions of the Trust Constitution, the Product Disclosure Statement and any Trust updates.

The financial statements were authorised for issue by the directors of the Responsible Entity as at the date of the directors' report. The directors of the Responsible Entity have the power to amend and reissue the financial statements.

Note 2. Significant accounting policies

The principal accounting policies applied in the preparation of this condensed interim financial report are set out below.

These policies have been consistently applied to all years presented, unless otherwise stated.

(a) New and amended standards

The Trust applies, for the first time, AASB 15 Revenue from Contracts with Customers and AASB 9 Financial Instruments (2014). AASB 15 establishes a new revenue recognition model and changes the basis for determining whether revenue is to be recognised over time or at a point in time. This standard has had no material impact on the Trust's revenue recognition. AASB 9 introduces new classification and measurement requirements for financial assets, a forward-looking impairment model and revised hedge accounting requirements. The Trust's only material financial assets are its equity investments and its derivatives financial instruments which continue to be accounted for at fair value through profit or loss under AASB 9. Accordingly, the first-time application of AASB 9 has not had a material impact on the Trust.

The Trust has not early adopted any other standard, interpretation or amendment that has been issued but is not yet effective.

(b) Basis of preparation

The accounting policies applied by the Trust in this condensed interim financial report are the same as those applied by the Trust in its Financial Report as at, and for, the year ended 30 June 2018.

Note 2. Significant accounting policies (continued)

Statement of compliance

The condensed interim financial statements are a general purpose financial report prepared in accordance with AASB 134 Interim Financial Reporting and the Corporations Act 2001.

The interim financial report does not include all the information required for a full annual financial report and should be read in conjunction with the annual financial report as at, and for, the year ended 30 June 2018.

The condensed interim financial statements comply with IAS 34 Interim Financial Reporting.

The condensed interim financial statements were authorised for issue by the directors as at the date of the directors' report. The Directors of the Responsible Entity have the power to amend and reissue the condensed interim financial statements.

Note 3. Use of estimates and judgements

In preparing these interim financial statements, management has made judgements, estimates and assumptions that affect the application of accounting policies and the reported amounts of assets and liabilities, income and expenses. Actual results may differ from these estimates.

The significant judgments made by management in applying the accounting policies and the key sources of estimation uncertainty were the same as those that applied to the annual financial statements as at, and for, the year ended 30 June 2018.

1. Molopo Energy Limited (ASX: MPO)

As at 31 December 2018, the Trust held an investment in the ordinary shares of MPO, which was suspended from trading on the Australian Stock Exchange on 27 July 2017 and remains suspended as at the date of this report.

As previously advised, Aurora considers that the actions of the former Molopo directors have substantially and adversely affected the value of Molopo's assets. As such, Aurora has considered the carrying value of its investment in Molopo and has decided to write the value of its investment down from 2.6 cents to 1.9 cents. The rationale for this decision is summarised below:

- Molopo currently has 249,040,648 ordinary shares on issue;
- Based on the above, Aurora considers the appropriate carrying value of its investment in Molopo to be as follows:
 - o cash reserves of \$13.3 million; less
 - o litigation provision of \$8.6 million;
 - o divided by 249,040,648 ordinary shares on issue;
 - o the total estimated value equates to a value of 1.9 cents per share

Note 3. Use of estimates and judgements (continued)

• As more information is released by Molopo on the Drawbridge shareholding as well as the Canadian litigation, it may be appropriate for Aurora to revisit the carrying value of its Molopo investment.

The fair value of Aurora's investment in Molopo is based on significant estimates and judgements adopted by management of Aurora based on all available information about Molopo as at the date of the 31 December 2018 interim financial report.

In addition to the application made by Aurora to the Takeovers Panel, Aurora is pursuing other avenues to recover value that has been lost by the former directors of Molopo.

RNY Property Trust (ASX: RNY)

RNY has been valued at \$0.014 in the financial statements of the Trust, rather than the most recent traded prices. This is due to the following:

- While the last ASX traded price for RNY was \$0.006, this was on very limited traded volumes. In the period from 30
 June 2018 to 31 January 2019 only \$19,280 (dollars) has traded on the ASX. Accordingly, Aurora
 considers that the recently traded prices have not occurred in a liquid market and therefore do not provide adequate
 price discovery.
- Under the terms of the loan modification negotiated with ACORE, all default interest that had been accruing since 1 January 2017, being the date when the loan went into default, was reversed. This totalled USD\$4.6 million.
- Aurora total ownership is 80.96% of which the Trust owns 1.18% of the units in RNY, which in turn owns 100% of RNY Australia LPT Corp (Maryland REIT) which in turn owns 75% of RNY Australia Operating Company LLC (US LLC). As at 31 December 2018, the Maryland REIT had advanced approximately USD \$4.2 million to RNY Australia AC Mezz Borrower LLC (less payables of circa US\$0.7million). On a wind up of the Maryland REIT, USD\$4.1 million would be available to RNY unitholders, with the Trust's 1.18% share amounting to USD\$48,000 (AUD\$67,000), which is greater than the carrying value of the Trust's investment at 31 December 2018 of AUD\$44,000 (based on \$0.014 per unit price).

On 2 July 2018, Huntley received confirmation from ASIC that its request for a variation of its Australian Financial Services Licence had been approved, thereby enabling Huntley to become the responsible entity of RNY, replacing RAML, effective immediately. Also, as of such date, Huntley appointed Aurora Funds Management Limited as the Investment Manager of RNY.

On 8 February 2019, Aurora successfully extended the senior loan with ACORE for a further one year term. Aurora also obtained approval from ACORE to replace Winthrop with CBRE as property manager of the properties.

A capital raise is contemplated to fund the remaining obligations under the loan, to repay short term funding provided by Aurora and to support working capital requirements going forward. In the meantime, Aurora Property Buy Write Income Trust, in its capacity as RNY's majority shareholder, has provided a letter of support confirming that it will provide financial support to enable RNY to pay its debts as and when they fall due for at least 12 months from 20 September 2018, being the date of RNY's last auditors' report.

Note 3. Use of estimates and judgements (continued)

For the majority of the Trust's other financial instruments, quoted market prices are readily available. However, there may be certain financial instruments, for example, over-the-counter derivatives or unquoted securities which are fair valued using valuation techniques. Where valuation techniques are used to determine fair values, they are validated and periodically reviewed by experienced personnel of the Responsible Entity, independent of the team that created them. For more information on how fair value is calculated please see Note 4 to the financial statements.

For certain other financial instruments, including amounts due from/to brokers and payables, the carrying amounts approximate fair value due to the immediate or short-term nature of these financial instruments.

Note 4. Fair value measurement

The Trust measures and recognises the following assets and liabilities at fair value on a recurring basis through profit or loss (FVTPL).

AASB 13 requires disclosure of fair value measurements by level of the following fair value hierarchy:

Fair value hierarchy

- Level 1: Quoted prices (unadjusted) in active markets for identical assets or liabilities that the entity can access at the measurement date.
- Level 2: Inputs other than quoted prices included within Level 1 that are observable for the asset or liability, either directly or indirectly.
- Level 3: Unobservable inputs for the asset or liability.

(i) Fair value in an active market (level 1)

The fair value of financial assets and liabilities traded in active markets is based on their quoted market prices at the end of the reporting period without any deduction for estimated future selling costs.

The Trust values its investments in accordance with the accounting policies within this note to the financial statements. For the majority of its investments, the Trust relies on information provided by independent pricing services for the valuation of its investments.

The quoted market price used for financial assets held by the Trust is the current bid price; the appropriate quoted market price for financial liabilities is the current asking price. When the Trust holds derivatives with offsetting market risks, it uses mid-market prices as a basis for establishing fair values for the offsetting risk positions and applies this bid or asking price to the net open position, as appropriate.

A financial instrument is regarded as quoted in an active market if quoted prices are readily and regularly available from an exchange, dealer, broker, industry group, pricing service, or regulatory agency, and those prices represent actual and regularly occurring market transactions on an arm's length basis.

(ii) Fair value in an inactive or unquoted market (level 2 and level 3)

The fair value of financial assets and liabilities that are not traded in an active market is determined using valuation techniques. These include the use of recent arm's length market transactions, reference to the current fair value of a substantially similar other instrument, discounted cash flow techniques, option pricing models, volume weighted average prices or any other valuation technique that provides a reliable estimate of prices obtained in actual market transactions.

Note 4. Fair value measurement (continued)

(ii) Fair value in an inactive or unquoted market (level 2 and level 3) (continued)

Where discounted cash flow techniques are used, estimated future cash flows are based on management's best estimates and the discount rate used is a market rate at the end of the reporting period applicable for an instrument with similar terms and conditions.

For other pricing models, inputs are based on market data at the end of the reporting period. Fair values for unquoted equity investments are estimated, if possible, using applicable price/earnings ratios for similar listed companies adjusted to reflect the specific circumstances of the issuer.

Some of the inputs to these models may not be market observable and are therefore estimated based on assumptions. The output of a model is always an estimate or approximation of a value that cannot be determined with certainty, and valuation techniques employed may not fully reflect all factors relevant to the positions the Trust holds.

The following table presents the Trust's assets and liabilities measured and recognised as at the half-year ended 31 December 2018 and the year ended 30 June 2018.

	Level 1	Level 2	Level 3	Total
31 December 2018	\$	\$	\$	\$
Financial assets				
Financial assets held for trading:				
Derivatives	-	-	-	-
Financial assets designated at fair value through				
profit or loss:				
Equity securities	1,120,560	-	286,219	1,406,779
Total financial assets	1,120,560	-	286,219	1,406,779
Financial liabilities				
Financial liabilities held for trading:				
Equity securities sold short				
Derivatives	-	-	-	-
Total financial liabilities	-	-	-	-

	Level 1	Level 2	Level 3	Total
30 June 2018	\$	\$	\$	\$
Financial assets				
Financial assets held for trading:				
Derivatives	993	-	-	993
Financial assets designated at fair value through				
profit or loss:				
Equity securities	1,488,494	-	372,509	1,861,003
Total financial assets	1,489,487	-	372,509	1,861,996

Financial liabilities

Financial liabilities held for trading:

Equity securities sold short

Note 4. Fair value measurement (continued)

Investments whose values are based on quoted market prices in active markets, and therefore classified within level 1, include active listed equities and certain listed unit trusts.

Transfers between levels

There have been no transfers between levels for the half-year ended 31 December 2018 (year ended 30 June 2018: two transfers).

Valuation inputs for Level 3 investments

The Trust invests in listed securities trading as RNY. As disclosed in Note 3, the Trust and other associated entities of AFML hold 80.96% of the units in RNY. For the reasons disclosed in Note 3, the last traded price has not been adopted and the value of 1.4 cents per unit has been adopted.

Note 5. Net assets attributable to unitholders

Movements in the number of units and net assets attributable to unitholders during the half-year and the previous financial year were as follows:

	31 December	30 June	31 December	30 June
	2018	2018	2018	2018
	No.	No.	\$	\$
Opening balance	7,290,578	6,940,077	1,734,493	4,240,867
Applications	-	2,544,088	-	1,567,927
Redemptions	-	(2,334,264)	-	(1,326,433)
Buy backs	-	_	-	-
Units issued upon reinvestment of distributions	22,810	140,677	5,587	75,892
Increase/(decrease) in net assets attributable			(ECE 440)	(0.000.760)
to unitholders	-	-	(565,110)	(2,823,760)
Closing balance	7,313,388	7,290,578	1,174,970	1,734,493

As stipulated within the Trust Constitution, each unit represents a right to an individual share in the Trust and does not extend to a right to the underlying assets of the Trust.

Note 6. Distribution to unitholders

The distributions for the half-year were as follows:

	Half-year ended			
	31 December	31 December	31 December	31 December
	2018	2017	2017	2017
	No.	сри	\$	сри
				_
Distributions paid	9,497	0.13	85,835	1.24
Distributions payable (31 December 2018 quarter)	8,045	0.11	99,841	1.23
Other distributions payable from previous	893			
quarters	093	-	-	<u>-</u>
Total distributions	18,435	0.24	185,676	2.47

Accounting policy for distribution to unitholders

The Trust distributes all its net income each year to unitholders. The Trust distributed 2% of the Net Asset Value ('NAV') per unit each quarter. Should the Trust not generate sufficient net income to cover the distribution in any financial year, then part or all of any distribution may be a return of capital.

Note 7. Cash and cash equivalents

		As at
	31 Decembe 2018 \$	r 30 June 2018 \$
Cash at bank	849	1,062
Total cash and cash equivalents	849	

Note 8. Financial assets held at fair value through profit or loss

	Α	s at
	31 December 2018 \$	30 June 2018 \$
Held for trading		
Derivatives		
Warrants	-	-
Options	-	993
Total held for trading	-	993
Designated at fair value through profit or loss Equity securities		
Listed Australian equity securities	1,404,616	1,858,879
International equity securities	2,163	2,124
Total designated at fair value through profit or loss	1,406,779	1,861,003
Total financial assets held at fair value through profit or loss	1,406,779	1,861,996

Note 9. Related party transactions

Responsible Entity

The Responsible Entity of Aurora Global Income Trust is Aurora Funds Management Limited.

Key management personnel unitholdings

No key management personnel of Aurora Global Income Trust held units in the Trust.

Key management personnel compensation

Key management personnel are paid by Aurora Funds Management Limited. Payments made from the Trust to Aurora Funds Management Limited do not include any amounts directly attributable to the compensation of key management personnel.

Note 9. Related party transactions (continued)

Related party unitholdings

The interests in the Trust held by other management investment schemes also managed by the Responsible Entity are shown as follows:

31 December 2018	No. of units held opening	No. of units held closing	Fair value of investment	Interest held	No. of units acquired	No. of units disposed	Distributions paid/payable by the Trust
Aurora Fortitude Absolute Return Fund	1,412,951	1,413,358	\$228,681	19.33%	407	-	\$3,392

30 June 2018

Aurora Fortitude	1,378,988	1,412,951	\$336,141	19.39%	33,963	-	\$52,893
Absolute Return Fund	t						

The interests in the Trust held by the Responsible Entity are shown as follows:

31 December 2018	No. of units held opening	No. of units held closing	Fair value of investment	Interest held	No. of units acquired	No. of units disposed	Distributions paid/payable by the Trust
Aurora Funds Management Limited	124,362	124,362	\$20,122	1.70%	-	-	\$298

30 June 2018

Aurora Funds	124,362	124,362	\$77,353	1.70%	-	-	\$5,148
Management Limited							

Other related party information

Seventh Orion

Seventh Orion Pty Ltd as Trustee for the Aurora Investments Unit Trust (Seventh Orion) owns 100% of the ordinary shares of Aurora Funds Management Limited, being the Responsible Entity of Aurora Global Income Trust.

Seventh Orion Pty Ltd is 50% owned by John Patton, the Managing Director of Aurora Funds Management Limited.

Note 9. Related party transactions (continued)

Directorships

Mr John Patton was appointed to the Boards of the following listed entities held by other managed investment schemes also managed by the Responsible Entity:

- Mr Patton was appointed to the Board of Keybridge Capital Limited as a Non-Executive Director on 10 August 2016 and was subsequently appointed to the role of Executive Chairman on 13 October 2016; and
- Mr Patton was appointed to the Board of Metgasco Limited as a Non-Executive Director on 19 September 2016.

Investments

The Trust holds the following investments in any schemes which are also managed by the Responsible Entity.

31 December 2018	No. of units held opening	No. of units held closing	Fair value of investment	Interest held	No. of units acquired	No. of units disposed	Distributions paid/payable by the Trust
HHY Fund	12,543,419	12,543,419	\$652,258	15.41%	-	-	-

30 June 2018

HHY Fund	12,536,419	12,543,419	\$865,496	15.41%	7,000	-	-

Responsible Entity's/manager's fees and other transactions

Under the terms of the Trust Constitution, the Responsible Entity is entitled to receive fees, calculated by reference to the average daily net assets (excluding net assets attributable to unitholders) of the Trust as follows:

- Management fee payable to the Responsible Entity is 1.3325% (including GST) per annum;
- Performance fee that is equal to 20.5% (including GST) per annum of the gross performance (net of fees) over the RBA cash rate (the benchmark) subject to a high water mark.

All expenses in connection with the preparation of accounting records and the maintenance of the unit register are reimbursed in accordance with the Trust Constitution

Note 9. Related party transactions (continued)

The transactions during the year and amounts payable at year end between the Trust and the Responsible Entity were as follows:

	Half-ye	ar ended
	31 December	31 December
	2018	2017
	\$	\$
Management fees for the half-year paid/payable by the Trust to the Responsible Entity	9,477	30,811
Recoverable costs of Responsible Entity for the half-year paid/payable by the Trust to the	62.559	33,886
Responsible Entity	02,339	33,000
Other expenses reimbursed for the half-year paid/payable by the Trust to the	72.475	291.933
Responsible Entity	12,413	291,933
Balance owing to the Responsible Entity at the end of the reporting period	228,589	262,693

No amounts were paid by the Trust directly to the key management personnel of Aurora Funds Management Limited.

Note 10. Other operating expenses

	Half-y	ear ended
	31 December 2018 \$	31 December 2017 \$
Legal expenses	5,056	177,445
Recovery expenses	67,419	113,827
Bank fees	424	661
Other expenses	10,034	-
Total other operating expenses	82,933	291,933

Note 11. Contingent assets and liabilities

There were no contingent assets and liabilities as at 31 December 2018 (2018: Nil).

Note 12. Events after the reporting period

Other than the events mentioned in the Directors' Report, no significant events have occurred since the end of the reporting period which would impact on the financial position of the Fund disclosed in the Statement of Financial Position as at 31 December 2018 or on the results and cash flows of the Fund for the half-year ended on that date.

The most recent Net Asset Value (NAV) per unit disclosed to the ASX is 0.155 cents per unit as at 27 February 2019.

Director's Declaration

The Directors of the Responsible Entity declare that:


- (a) In the directors' opinion, there are reasonable grounds to believe that the Fund will be able to pay its debts as and when they become due and payable;
- (b) In the directors' opinion, the attached financial statements are in compliance with International Financial Reporting Standards as stated in Note 3 to the condensed financial statements;
- (c) In the directors' opinion, the attached financial statements and notes thereto are in accordance with the Corporations Act 2001, including compliance with accounting standards and giving a true and fair view of the financial position and as at 31 December 2018 and of its performance for the financial half-year ended on that date; date; and
- (d) The directors have been given the declarations of the Responsible Entity made pursuant to s295(5) of the *Corporations Act 2001*.

This declaration is made in accordance with a resolution of the directors.

On behalf of the Responsible Entity, Aurora Fund Management Limited.

John Patton Managing Partner

28 February 2019



Collins Square, Tower 5 727 Collins Street Melnbourne Victoria 3008

Correspondence to: GPO Box 4736 Melbourne Victoria 3001

T +61 3 8320 2222 F +61 3 8320 2200 E info.vic@au.gt.com

Independent Auditor's Review Report

To the Unitholders of Aurora Global Income Trust

Report on the review of the half year financial report

Conclusion

We have reviewed the accompanying half year financial report of Aurora Global Income Trust (the Trust), which comprises the condensed statement of financial position as at 31 December 2018, and the condensed statement of profit or loss and other comprehensive income, condensed statement of changes in equity and condensed statement of cash flows for the half year ended on that date, a description of accounting policies, other selected explanatory notes, and the directors' declaration.

Based on our review, which is not an audit, nothing has come to our attention that causes us to believe that the half year financial report of Aurora Global Income Trust does not give a true and fair view of the financial position of the Trust as at 31 December 2018, and of its financial performance and its cash flows for the half year ended on that date, in accordance with the *Corporations Act 2001*, including complying with Accounting Standard AASB 134 *Interim Financial Reporting*.

Directors' responsibility for the half year financial report

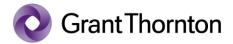
The Directors of the Responsible Entity are responsible for the preparation of the half year financial report that gives a true and fair view in accordance with Australian Accounting Standards and the *Corporations Act 2001* and for such internal control as the Directors determine is necessary to enable the preparation of the half year financial report that gives a true and fair view and is free from material misstatement, whether due to fraud or error.

Auditor's responsibility

Our responsibility is to express a conclusion on the half year financial report based on our review. We conducted our review in accordance with Auditing Standard on Review Engagements ASRE 2410 Review of a Financial Report Performed by the Independent Auditor of the Entity, in order to state whether, on the basis of the procedures described, we have become aware of any matter that makes us believe that the half year financial report is not in accordance with the Corporations Act 2001 including giving a true and fair view of the Trust's financial position as at 31 December 2018 and its performance for the half year ended on that date, and complying with Accounting Standard AASB 134 Interim Financial Reporting and the Corporations

Grant Thornton Audit Pty Ltd ACN 130 913 594 a subsidiary or related entity of Grant Thornton Australia Ltd ABN 41 127 556 389 www.grantthornton.com.au

'Grant Thornton' refers to the brand under which the Grant Thornton member firms provide assurance, tax and advisory services to their clients and/or refers to one or more member firms, as the context requires. Grant Thornton Australia Ltd is a member firm of Grant Thornton International Ltd (GTIL). GTIL and the member firms are not a worldwide partnership. GTIL and each member firm is a separate legal entity. Services are delivered by the member firms. GTIL does not provide services to clients. GTIL and its member firms are not agents of, and do not obligate one another and are not liable for one another's acts or omissions. In the Australian context only, the use of the term 'Grant Thornton' may refer to Grant Thornton Australia Limited ABN 41 127 556 389 and its Australian subsidiaries and related entities. GTIL is not an Australian related entity to Grant Thornton Australia Limited.



Regulations 2001. As the auditor of Aurora Global Income Trust, ASRE 2410 requires that we comply with the ethical requirements relevant to the audit of the annual financial report.

A review of a half year financial report consists of making enquiries, primarily of persons responsible for financial and accounting matters, and applying analytical and other review procedures. A review is substantially less in scope than an audit conducted in accordance with Australian Auditing Standards and consequently does not enable us to obtain assurance that we would become aware of all significant matters that might be identified in an audit. Accordingly, we do not express an audit opinion.

Independence

In conducting our review, we have complied with the independence requirements of the Corporations Act 2001.

Grant Thornton Audit Pty Ltd Chartered Accountants

1510

B A Mackenzie

Partner - Audit & Assurance

Melbourne, 28 February 2019